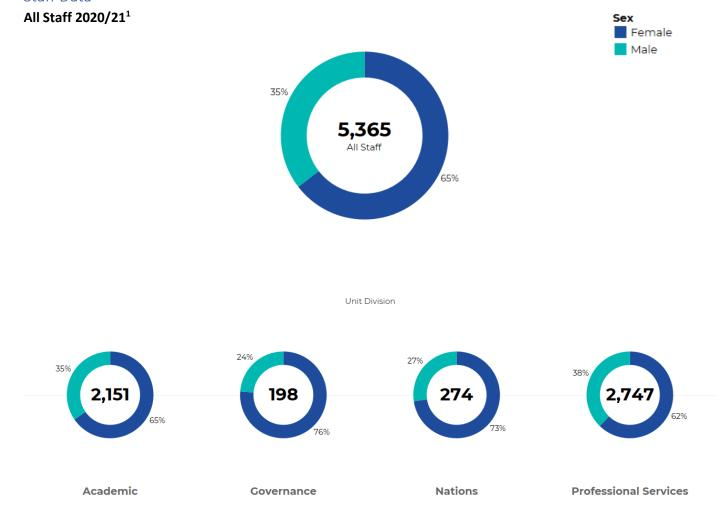
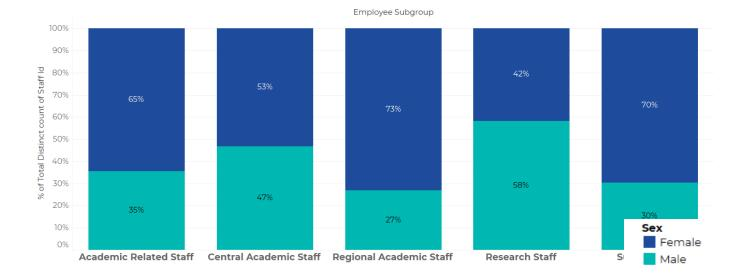
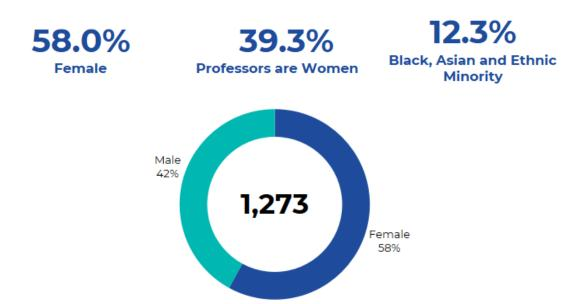
# Staff data for Gender Equality and Research Funding Staff Data



<sup>&</sup>lt;sup>1</sup> Data does not include Associate Lecturers and OU Partner Organisation (e.g. OUSA, OUW and Mulberry Bear) | taken as at the 31<sup>st</sup> of each year; 2020/21 is a snapshot as at 31<sup>st</sup> July 2021

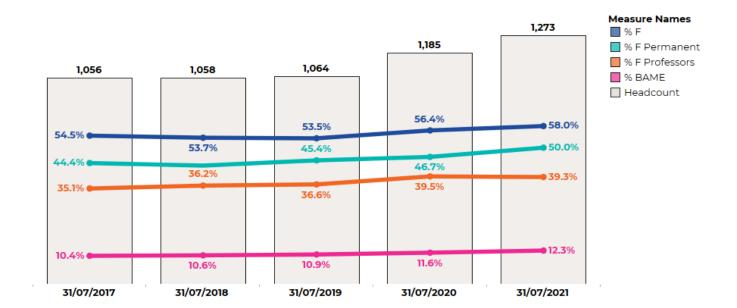


Academic Staff Only<sup>2</sup> – Four Faculties – 2020/21



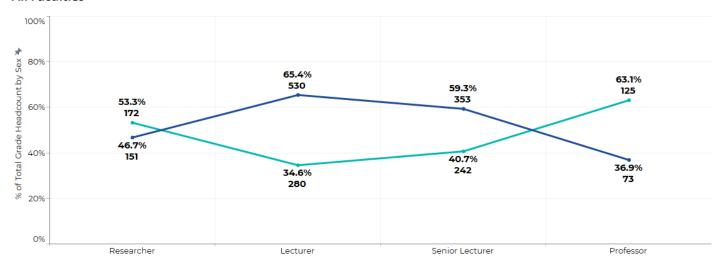
Academic Staff Trend Across 5-year period 2016/17 to 2020/21

<sup>&</sup>lt;sup>2</sup> Academic Staff data does not include Associate Lecturers.

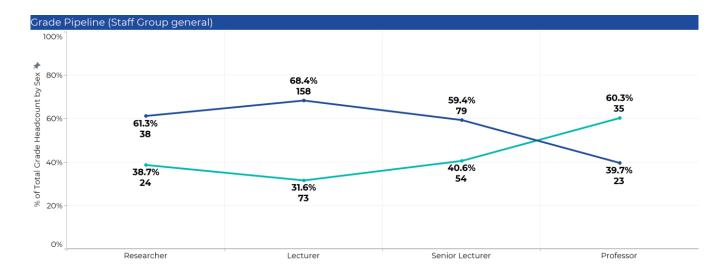


## **Academic Pipeline by Sex**

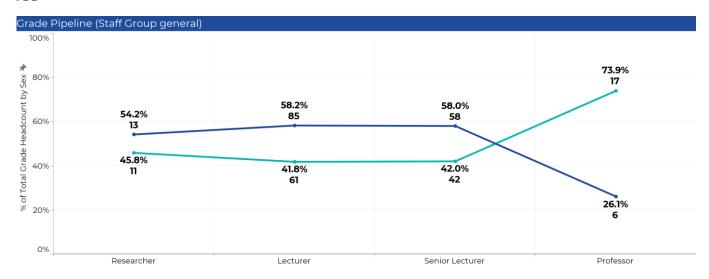
## **All Faculties**



**FASS** 



### **FBL**



## **STEM**

