# Learning analytics: let's get real...

Work in progress...

Steve Walker, Tom Olney, Carlton Wood, Anactoria Clark





## Learning analytics: let's get real...

## Structure

- How can we think about how generalisable (or not) our scholarship projects are?
- Propose a critical realist approach to evaluation
- Illustrative example
   evaluation of
   learning analytics in
   OU STEM



#### What is critical realism?

A family of approaches to with three general commitments:

#### **Ontological realism**

There is a reality independent of our knowledge about it (unlike strong post-modernism/ interpretivism)

## Epistemological relativism

Our knowledge of that world is always mediated by our theories and is socially/historically/ culturally situated (unlike positivism, 'scientism')


#### Judgemental rationalism

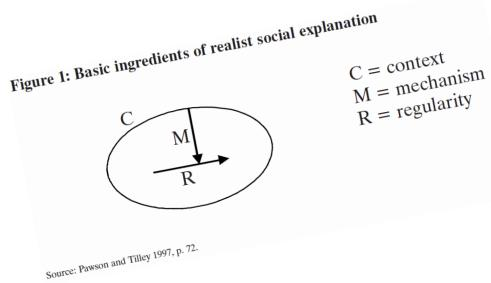
We can still make judgements about whether alternative accounts of the world are better or worse (not all accounts are equal)

*An aside*: there is no single 'critical realist methodology'. It tends to favour multiple methods.









#### **Realist evaluation**

A realist approach to applied social research (Pawson & Tilley, 1997, 2005)

- Underlying structures and mechanisms not generally observable directly (e.g. we can't see racism, sexism, class directly)
- Mechanisms may be enabled or suppressed by context
- Outcomes are often highly sensitive to context
- Look for regular configurations of context, mechanisms and outcomes (CMOC)
- Infer mechanisms (abduction what, if it existed, would explain...)

Generate 'mid-range' theories in a domain/ context rather than universal laws.

Aims at explanations for why things happen.

## OU Analyse context

## Levels of context



## Global: technological change, technological rhetoric

OU: 2017 – Digital by

design Technological innovation not

closely linked to tuition/pedagogy



Curriculum:

Discipline, level,

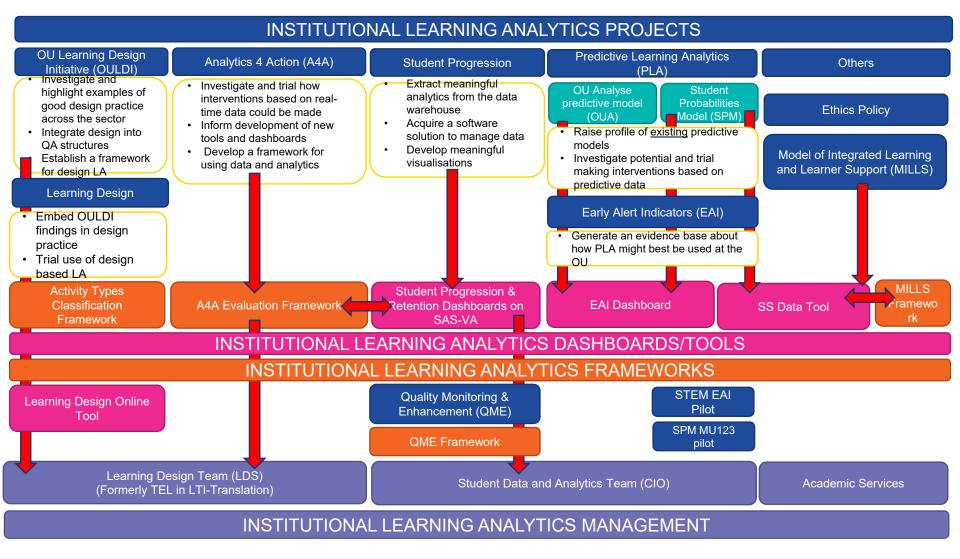
Maturity of module; experience of Als

Volunteer modules and (mostly) ALs



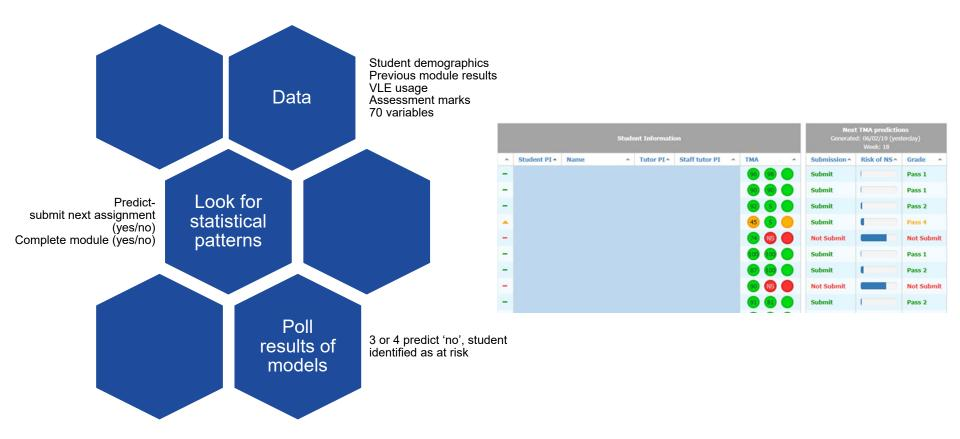








## OU Analyse dashboard



## Case: evaluating learning analytics pilot in STEM

## Context:

How/why/were ALs using the OU Analyse?

2017 – digital by design, digital innovation... Modules (& generally, ALs) volunteered, took varied approaches

Outcomes (regularities) for OUA included:\*

- Few outcomes intended by module teams were realised (especially retention)
- Usage of the dashboard by ALs declined markedly through the presentation of every module
- Tutors and module teams did not trust the data.
- Tutors and module teams repeatedly emphasised the importance of communicating with students rather than the OUA information

 See Olney et al (under preparation), Walker et al (2019); Piloting OU Analyse and the Student Probabilities Model on 12 STEM Modules Full Report

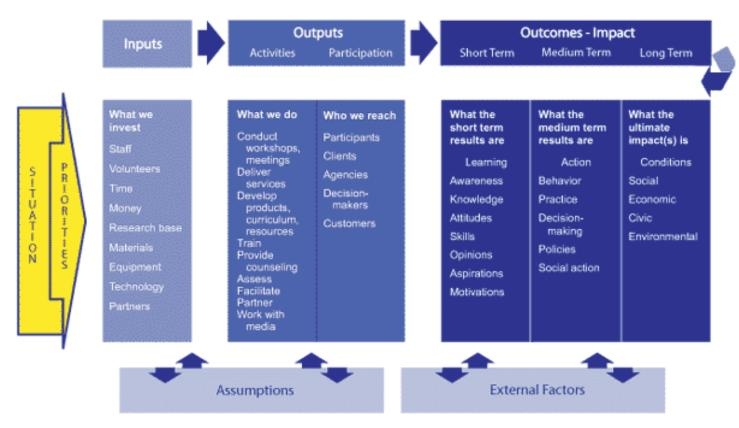


The Open University

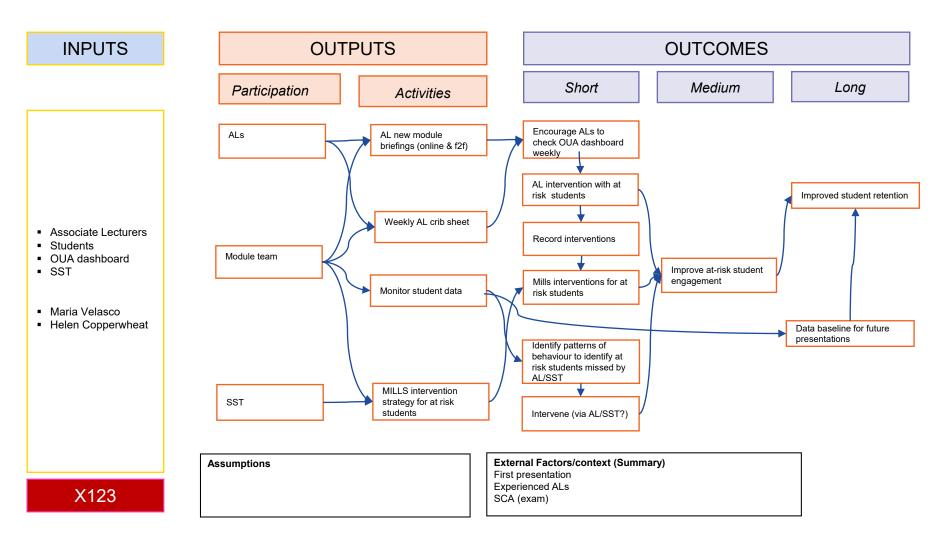
'Programme theory'

How, logically, did module teams expect their activities to lead to intended outcomes

## **Logic Model**







## Case: evaluating learning analytics pilot in STEM

Context:

How/why/were ALs using the OU Analyse?

2017 – digital by design, digital innovation... Modules (& generally, ALs) volunteered, took varied approaches

Outcomes (regularities) for OUA included:\*

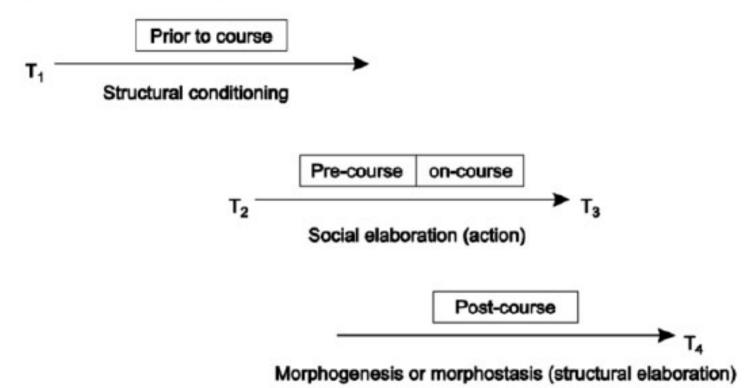
- <u>Few outcomes intended by module teams</u> <u>were realised (especially retention)</u>
- Usage of the dashboard by ALs declined markedly through the presentation of every module
- Tutors and module teams did not trust the data.
- Tutors and module teams repeatedly emphasised the importance of communicating with students rather than the OUA information

 See Olney et al (under preparation), Walker et al (2019); Piloting OU Analyse and the Student Probabilities Model on 12 STEM Modules Full Report





Figure 3: The morphogenetic cycle with the change project mediation phases (Archer, 1995, p. 157)



## Types of mechanism Coleman, Archer etc

Macro->micro

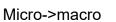
(Structural conditioning)

Belief formation: initial briefing

"I'm going to have to be honest and say that it's been introduced in the briefing in <module> I didn't quite understand what it was about or I came away thinking it must be a tool I'd have to get my head around but the explanation ... why I should use it or even how I should use it, especially when you're having to take on other things new to the module anyway." Micro->micro

(Social (sociotechnical) interaction)

Interpretation of data, personal histories



(Structural elaboration)

Patterns of analytics use?



## Types of mechanism Coleman, Archer etc

## Macro->micro

(Structural conditioning)

## Belief formation: initial briefing

"I'm going to have to be honest and say that it's been introduced in the briefing in <module> I didn't quite understand what it was about or I came away thinking it must be a tool I'd have to get my head around but the explanation ... why I should use it or even how I should use it, especially when you're having to take on other things new to the module anyway."

#### Micro->micro

(Social (sociotechnical) interaction)

Interpretation of data, personal histories

"You look at it and think; "I know that's wrong!" Sometimes it gives you an orange for someone you know it doing the best they can but they might be finding that bit difficult so sometimes the predictions seem a bit odd and it gives you complete red dots at the start." Micro->macro

(Structural elaboration)

Patterns of analytics use



## Types of mechanism Coleman, Archer etc

## Macro->micro

## (Structural conditioning)

## Belief formation: initial briefing

"I'm going to have to be honest and say that it's been introduced in the briefing in <module> I didn't quite understand what it was about or I came away thinking it must be a tool I'd have to get my head around but the explanation ... why I should use it or even how I should use it, especially when you're having to take on other things new to the module anyway."

#### Micro->micro

(Social (sociotechnical) interaction)

## Interpretation of data, personal histories

"You look at it and think; "I know that's wrong!" Sometimes it gives you an orange for someone you know it doing the best they can but they might be finding that bit difficult so sometimes the predictions seem a bit odd and it gives you complete red dots at the start."

## Micro->macro

(Structural elaboration)

## Patterns of analytics use

"It's not something you think 'oh i'll go check OU analyse' it's not something that crosses my mind because it's new. It's not something that's talked about on the tutor forums either so it's about remembering."





	Macro->micro	Micro->micro	Micro->macro
Example	Belief formation "I didn't quite understand what it was about"	Interpretation You look at it and think; "I know that's wrong!"	Patterns of use "It's not something you think 'oh i'll go check OU analyse"
Regularity	Lack of clarity about the purpose and use of OU analyse	Lack of confidence in dashboard data	Declining use across presentation
<u>Candidate</u> general statement (Context: technological innovation pilot in OU STEM)	<ul> <li>In introducing innovation in OU STEM</li> <li>Why are we doing this?</li> <li>What am I expected to do?</li> </ul>	In OU STEM - If a tool (technology, data) doesn't align with or contradicts tutors' existing 'craft' knowledge, less likely to be used, especially where not transparent	<ul> <li>In OU STEM</li> <li>Individual choice to adopt/not adopt determines uptake</li> <li>Individual choice about how to use it determines patterns of use</li> </ul>



## Possibilities

Library of mechanisms?

Building a library of mechanisms that may be applicable across (e.g. edtech, esteem) contexts

*"This works (or not) for these people, in these contexts, and here's why"* 

Possible route to generalisability across contexts

- Some of the mechanisms identified more general than just learning analytics







